

IMMUVIEW®

L. pneumophila and

L. longbeachae

Urinary Antigen Test

BROADER DETECTION

ImmuView[®] *L. pneumophila* and *L. longbeachae* Urinary Antigen Test is the rapid test that detects *Legionella* with higher sensitivity and specificity and offers broader detection of *L. pneumophila* serogroup 1 and non-serogroup 1 to the benefit of patients.

ImmuView® is based on SSI Diagnostica's long tradition of premium quality antibody production.

SSI Diagnostica A/S

L&L L&L

Herredsvejen 2 3400 Hillerød Denmark T +45 4829 9100

ssidiagnostica.com



DESCRIPTION

ImmuView® *L. pneumophila* and *L. longbeachae*Urinary Antigen Test makes it possible to readily detect *Legionella* antigens in patients with presumed *Legionella* infection (Legionnaire's disease) and thereby allows clinicians to initiate the correct antibiotic treatment to improve the outcome for the patient.

Legionella infections cause costly hospital and ICU admissions, and it is difficult to clinically distinguish between the Legionnaire's disease and other respiratory infections. Due to different treatment of the diseases an early diagnosis and appropriate treatment is vital.

L. longbeachae is an emerging infection and the second most common Legionella species causing human infection^{1,2,3,4}. ImmuView[®] L. pneumophila and L. longbeachae Urinary Antigen Test is the first of its kind to provide diagnostics for both L. pneumophila and L. longbeachae in one test.

BENEFITS

Improve your diagnostics with ImmuView® *L. pneu-mophila* and *L. longbeachae* Urinary Antigen Test and benefit from several factors:

- · Rapid and simple detection of Legionella
- Initiate the correct antibiotic treatment to improve patient outcome
- · Higher sensitivity and specificity

- Broader detection of L. pneumophila serogroup 1 and non-serogroup 1
- · Collecting urine is non-invasive and easy
- Testing for L. pneumophila is recommended in guidelines in several countries^{5,6}
- First rapid test for detection of L. longbeachae
- · Results in 15 minutes

SENSITIVITY & SPECIFICITY (PRELIMINARY DATA) Urine samples:

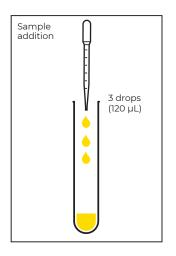
The clinical sensitivity and specificity were obtained by testing retrospective culture verified urine samples.

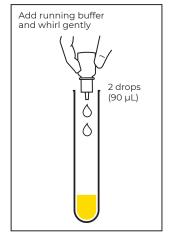
Urine	ImmuView® Sensitivity	Other Rapid Tests Sensitivity
L. pneumophila SG1 (n=51)	75% (38/51)	67% (34/51)
L. longbeachae (n=15)	67% (10/15)	0% (0/15)
Combined (n=20)	73% (49/67)	51% (34/67)

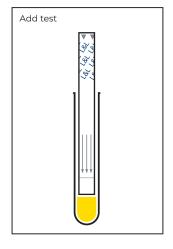
Overall specificity of the assay was 100% (213/213), test panels investigated were clinical urines diagnosed with: urinary tract infections, pneumococcal pneumonia and pneumonia symptoms.

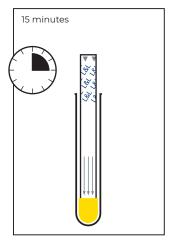
PRODUCT DETAILS

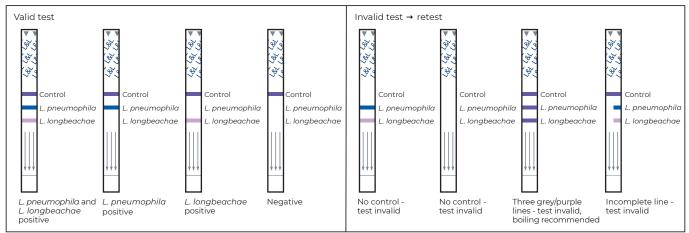
ImmuView[®] *L. pneumophila* and *L. longbeachae* Urinary Antigen Test, Article No. 98749. Kit Size: 22 tests.











REFERENCES

- 1. Currie S., L. and Beattie T., K. 2015, Compost and Legionella longbeachae: an emerging infection? Perspectives in Public Health, Vol. 135, no.6 pp. 309-315.
- 2. Kümpers P. et al, 2008, Legionnaires' disease in immunocompromised patients: a case report of Legionella longbeachae pneumonia and review of the literature, Journal of Medical Microbiology, Vol. 57, PP. 384-387.
- 3. Wei, S-H. et al 2014, Legionnaires' disease caused by Legionella longbeachae in Taiwan, 2006-2010, International Journal of Infectious Diseases, Vol. 19, PP. 95-97.
- 4. Graham, F., F. et al, 2011. Changing epidemiological trends of legionellosis in New Zealand, 1979-2009. Epidemiology & Infection, Vol. 140, PP 1481-1496.
 5. NICE National Institute for Health and Care Excellence. Pneumonia in adults: diagnosis and Management. www.nice.org.uk/guidance/cg191 (published December 3, 2014).
- 6. R. Menéndez et al. Community Acquired Pneumonia. New Guidelines of the Spanish Society of Chest Diseases and Thoracic Surgery (SEPAR). Arch Bronconeumol. 2010;46(10):543-558